BATTERY DATA SHEET






DRYBATTERY

DRY | CONVENTIONAL

REF **B50-N18L-A3**





TECHNOLOGY

- Lead acid dry charged construction (absorbed acid)
- · No acid in cells, must be filled with acid before use
- 6 & 12V batteries

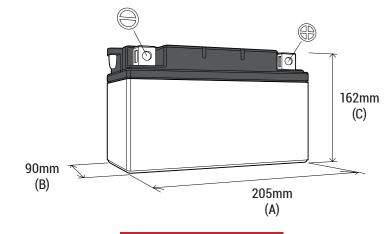
FEATURES

- · Upright installation only
- · Has to be checked periodically and refilled with water if necessary
- · Internal gas emission through venting hole
- Handle with care to prevent acid spillage
- Regular life duration
- · Does not need to be recharged while stocked

DIMENSIONS

Length (A):
Width (B):
Container height:
Total height (C):

205±2mm 90±2mm 162±2mm 162±2mm



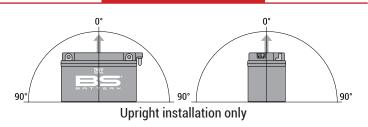
UPGRADE FOR

WEIGHT

Battery (with acid):

Approx 6.21kg

MOUNTING ANGLE



TERMINALS

