BATTERY DATA SHEET








DRY | CONVENTIONAL

REF B50-N18L-A/A2





TECHNOLOGY

- Lead acid dry charged construction (absorbed acid)
- · No acid in cells, must be filled with acid before use
- 6 & 12V batteries

FEATURES

- · Upright installation only
- · Has to be checked periodically and refilled with water if necessary
- · Internal gas emission through venting hole
- Handle with care to prevent acid spillage
- Regular life duration
- · Does not need to be recharged while stocked

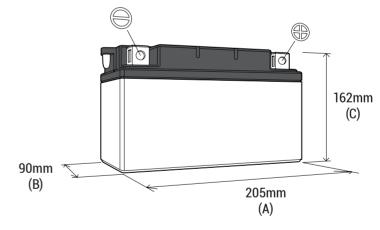
DIMENSIONS

 Length (A):
 205±2mm

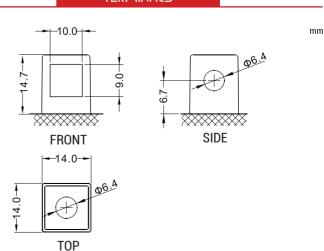
 Width (B):
 90±2mm

 Container height:
 162±2mm

 Total height (C):
 162±2mm



TERMINALS



UPGRADE FOR

WEIGHT

Battery (with acid): Approx 6.53kg

MOUNTING ANGLE

