BATTERY DATA SHEET



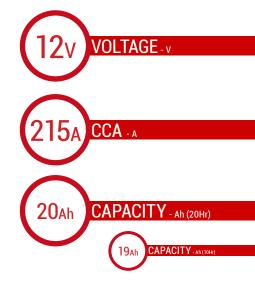


DRYBATTERY

DRY | CONVENTIONAL

REF BB16-B





TECHNOLOGY

- Lead acid dry charged construction (absorbed acid)
- · No acid in cells, must be filled with acid before use
- 6 & 12V batteries

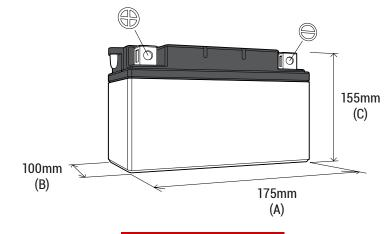
FEATURES

- Upright installation only
- · Has to be checked periodically and refilled with water if necessary
- · Internal gas emission through venting hole
- · Handle with care to prevent acid spillage
- Regular life duration
- · Does not need to be recharged while stocked

DIMENSIONS

Length (A):
Width (B):
Container height:
Total height (C):

175±2mm 100±2mm 155±2mm 155±2mm



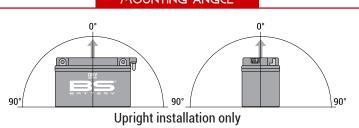
UPGRADE FOR

WEIGHT

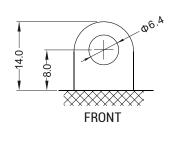
Battery (with acid):

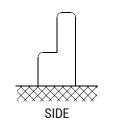
Approx 5.97kg

MOUNTING ANGLE



TERMINALS





mm

