

## **FEATURES**



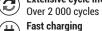
No need for preparation, just plug & play



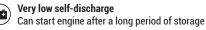
Up to 70% lighter than lead acid batteries



Extensive cycle life

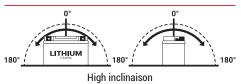


Super fast charging capabilities



**Cold temperature performance** Impressive cold cranking performance

## **MOUNTING ANGLES**

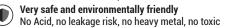


## Heat resistance

Heat temperature resistance up to 230°C

## **Robust brass terminals**

For enhanced electrical performance



## Waterproof design

Silicone sealant for excellent sealing performance



Different spacers are included with each battery to fit lead acid battery casing easily

## **COMPATIBLE CHARGERS**

<i>BS 10</i>	Battery size up to <b>20Ah</b>
<i>BS 30</i>	Battery size up to <b>60Ah</b>
BK 20	Battery size up to <b>40Ah</b>

# TECHNICAL FEATURES LITHIUM

BS TYPE	BS CODE	POWER (Wh)	CCA (A)	CAPACITY AH (10Hr)	DIMEN	ISIONS (	±2mm) H	POLARITY	TERMINAL	REPLACEME SLA/SLAMAX	NT - MOST POP	ULAR MODELS DRY
BSLi-01	360101	24	140	2	92	52	90	+ -	M6		nent for KTM Origi LFP001	
BSLi-02	360102	24	140	2	107	56	85		M5	12N5.5-3B BB4L-B BB5L-B BB7C-A BB7L-B2 BTX4L+/BTZ5S BTX5L/BTZ6S BTX7L BTZ7S BTZ7V BTZ8V	BTX4L-BS+/ BTZ5S-BS BTX5L-BS BTX7L-BS BTZ7S-BS	12N5.5-3B 12N7A-3A BB4L-B BB5L-B BB6.5L-B BB7C-A BB7L-B
BSLi-03	360103	36	210	3	134	65	92	- +	M6	BB7-A BB9-B BTX7A BTX9 BT7B-4 BT9B-4	BTX7A-BS BT7B-BS BT9A-BS BT9B-BS BTX9-BS	12N7-4A 12N9-4B-1 BB7-A BB9-B
BSLi-04/06	360104	48	280	4	134	65	92	• -	M6	BB12A-A/B BB14A-A2 BTX12 BTX112 BTX14 BTX14H BTX14AH/ BTX14AH/ BT12A-A2/B2 BT12B-4 BT14B-4 BT12A BT2A BT2A BT21S BTZ1S	BTX12-BS BTX14-BS BTX14AH-BS BT12B-BS BT14B-BS BT14B-BS BTZ10S-BS BTZ12S-BS BTZ14S-BS	12N14-4A 12N12A-4A-1 BB10A-A2 BB12A-A BB12A-B BB12C-A BB14-A2 BB14-B2 BB14A-A1 BB14A-A1
BSLi-05	360105	48	280	4	134	65	92		M6	BB10L-A2/B2 BB12AL-A2 BB16AL-A2 BTX14AHL/ BB14L-A2/B2	BTX14AHL-BS	12N10-3A 12N10-3B 12N14-3A BB10L-A2/B2 BB10L-BP BB12AL-A BB12AL-A2 BB14L-A1/A2 BB14L-B2 BB16AL-A2
BSLi-07	360107	60	300	5	148	86	105	+ -	M6	BTX16 BTX16H	BTX16-BS BTX16-BS-1	BB16-B BB16B-A/A1 HBB16A-A/AB BB18-A
BSLi-08	360108	60	300	5	148	86	105	- +	M6	BB16CL-B BTX14L BTX14HL	BTX14L-BS	BB16L-B BB16CL-B
BSLi-09	360109	72	360	6	148	86	105	+ -	M6	BTX20H BTX20CH	BTX20-BS BTX20CH-BS BTX20A-BS	
BSLi-10	360110	72	360	6	148	86	105	+	M6	BTX20HL BTX24HL/ B50N18L-A/A2/A3	BTX20L-BS BTX20HL-BS BTX24HL-BS	BB18L-A B50-N18L-A B50-N18L-A2/ A3/AT
BSLi-11	360111	96	440	8	165	86	130	+ -	M6	-	-	B60-N30-A 53034
BSLi-12	360112	96	560	8	165	86	130		M6	BIX30L BIX30HL 53030	BIX30L-BS	BB30L-B BB30CL-B B60-N30L-A 12N24-3A 52515 53030
BSLi-13	360113	96	560	8	183	79	170	- +	M6	51913 SLA12-19	SLA12-19-BS	51913 51814

